

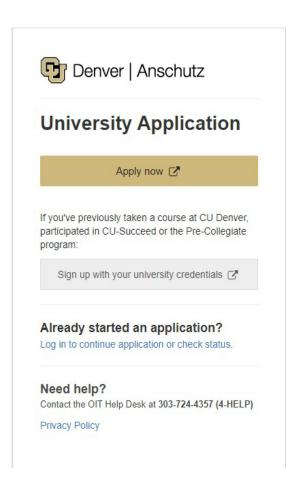
Step 1: Submit a Graduate Continuing and Professional Education Application

Tips before you start:

- We recommend using Google Chrome
- Allow pop-ups
- Clear your cache

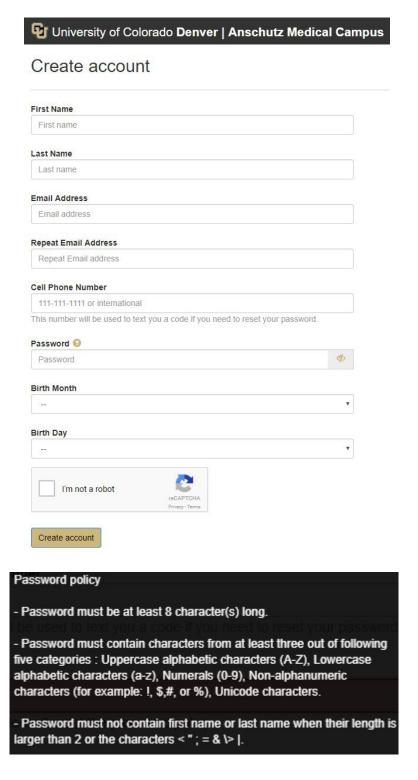
Apply to become a CU Denver student – you will only need to do this once.

- 1. Submit a Graduate Continuing and Professional Education Application.
 - Select "Apply Now."
 - If you have an existing application account, but have not taken a CPE course, please "sign up with your university credentials" and "start a new application." See page 4.
 - If you are a current CU Denver student, you can skip this process and register for the course through <u>UCDAccess</u>.





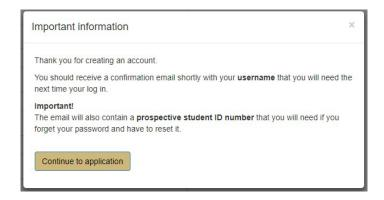
You will need to answer a few questions to create an account. Passwords must meet the following criteria:



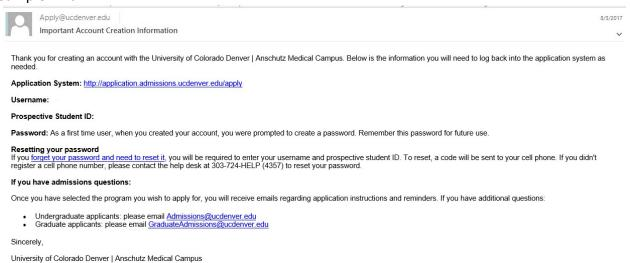
Important! Make sure you remember your password – you will need it in order to register for courses.



3. Next, you will receive this pop-up window and an email. Select "Continue to application":



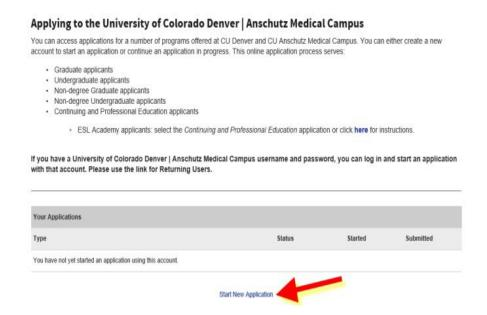
Sample Email:



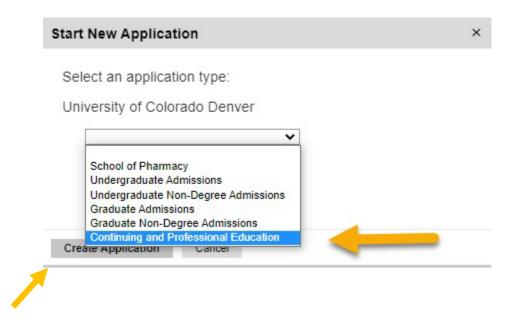
<u>Note:</u> You do not need to retrieve the email in order to continue to the application. You can simply press "Continue to application" and check the email after. However, if you close your browser, you will need to use the email to sign back in and continue the application. If you cannot find the email in your inbox, be sure to check your junk/spam inbox. The email will come from Appy@ucdenver.edu.



4. After clicking continue to application, you will be taken to the main application page. Select **"Start New Application."**

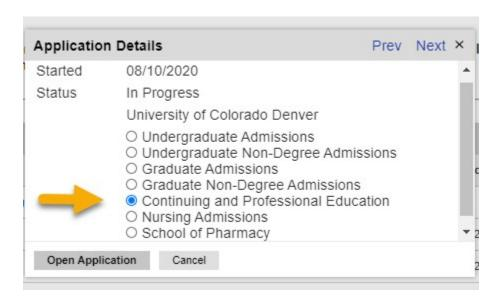


5. Once you select "Start New Application," A pop-up window to select an application type will appear: Please select **Continuing and Professional Education** from the drop down. Then, "Create Application."






6. Next, a pop-up window for Application Details will appear. Select **Continuing and Professional Education**. Then, click **"Open Application."**



- **7.** In the Welcome section, please select the following:
 - a. Are you applying for a School of Education and Human Development certificate? Select Yes
 - b. Select the certificate: Graduate Certificate in Digital Teacher Librarian
 - c. Term: Select the admit term using the drop down. The admit term should match the term you are registering for your credit.



- **8.** Complete all sections of the application:
 - Biographic Info
 - Add'l Biographic
 - The SSN information can be left blank, if you do not have one.
 - Academic Info
 - Signature
 - Review
 - **9. Submit application** once all sections are complete.

NOTES:

- Our Continuing and Professional Education Application does not have an application fee. If the application is prompting you to pay an application fee, then you are in the wrong application.
- Please keep an eye on your inbox (including junk/spam mail) for emails from the University of
 Colorado Denver (CU Denver). Their university username will be sent to the email address listed on
 their application. It can take 24 48 hours for the application and student system to sync, so
 students may need to wait to register. Once the system syncs, you will receive an email with your 9digit CU Denver student ID number. Once that is issued, you can install DUO Security and register for
 courses.



Step 2: Install and Register for DUO Security

- 2a. **Download the Duo app_**on your preferred mobile device. OIT **highly recommends** doing this on your smartphone.
- 2b. Register for Duo_from your laptop or desktop computer.

What is DUO Security?

Duo is a multi-factor authentication (MFA) security system that ensures safety of personal information as well as university data. For full details, go to <u>OIT Student Tools and Services</u>.

Employees and students will be asked to authenticate using the university Duo multi-factor app upon login to the CU Resources site. **Be sure to have the Duo authenticator you registered in hand (either your mobile device or landline phone) when entering the portal.** OIT highly recommends using the Duo Mobile app on your phone and selecting the Duo Push option for authenticating – it is a quick and easy method.

Authentication tip:



Need help logging in? Contact CU Denver's Office of Information Technology (OIT)



Questions? Email us at juliane.shindo@ucdenver.edu

Use the email subject line: DTL Certificate

Please include your first and last name, and your CU student ID (if known) in your email.